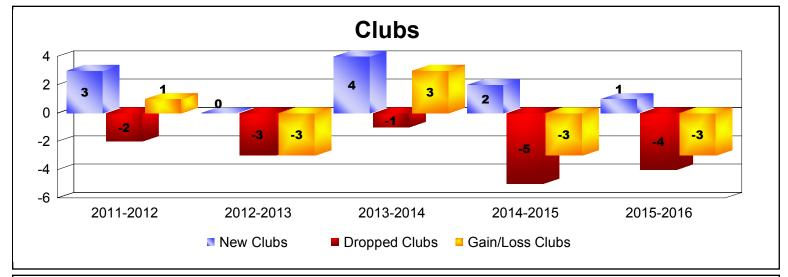
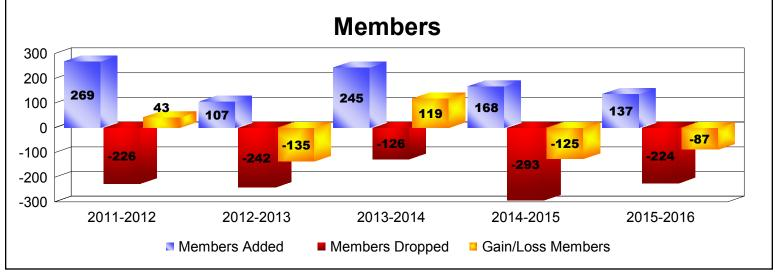
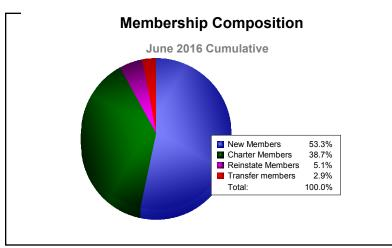
District 117 A

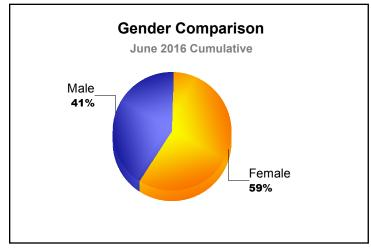
As of June 2016 Cumulative

Year	New Clubs	Dropped Clubs	Gain/ Loss Clubs	New Members	Charter Members	Reinstate Members	Transfer Members	Total Member Added	Total Members Dropped	Gain/ Loss Members
2011-2012	3	-2	1	102	71	86	10	269	-226	43
2012-2013	0	-3	-3	86	0	2	19	107	-242	-135
2013-2014	4	-1	3	114	112	4	15	245	-126	119
2014-2015	2	-5	-3	70	89	0	9	168	-293	-125
2015-2016	1	-4	-3	73	53	7	4	137	-224	-87
Average	2	-3	-1	89	65	20	11	185	-222	-37









MBR0065 Page 1 of 1 9/15/2016 10:42:54AM